book-nav-toggle"

dden="" fixed="" aria-label="Hide

lide side navigation"

Introduction to Ionic

Google Developer Groups
Ludhiana





Indermohan Singh
Developer Advocate, Dynatrace



Who am I?

Indermohan Singh, Developer advocate at Dynatrace

Developer | Musician | Author

- @imsinghk7
- https://inders.in
- imsingh

-haspopup='menu' hidden='" fixed='" aria-label='Hide navigation' data-title='Hide side navigation'
-expanded='true'><span class='material-icons

Got an interesting idea, and you want to build a mobile app?



Gmail Images !!!



Q. Search Google or type a URL









Capture Opti... Outlook - fre... Singh Taxi In...

Add shortcut Web Store

✓ Customize Chrome









(G) ionic

-haspopup='menu' hidden='"' fixed='"' aria-label='Hide navigation' data-title='Hide side navigation'
-expanded='true'><span class='material-icons

End-to-end platform for building cross-platform apps using web tech.



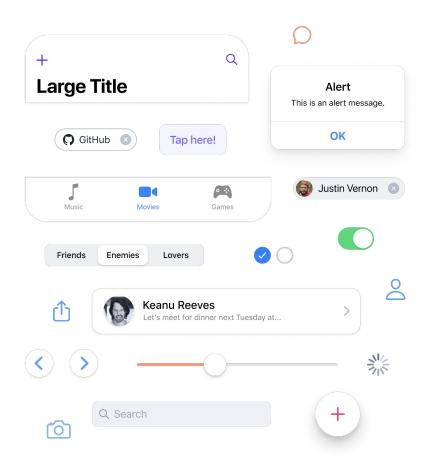
Class="time talk-ended single lass="descript"

Ionic framework



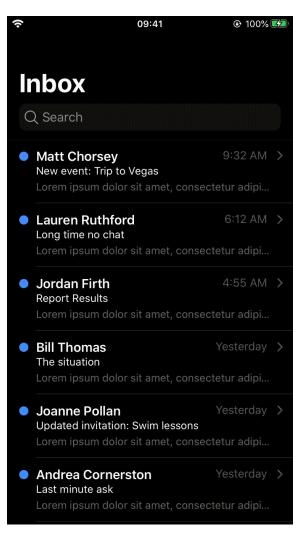
UI Components

- 100+ web components
- Framework agnostic
- Powerful theming



Animations

- Native-style navigation
- High performance



-haspopup='menu' hidden='"' fixed='"' aria-label='Hide navigation' data-title='Hide side navigation'
-expanded='true'><span class='material-icons

How is it different from any other UI libraries?

1/1

Class="time talk-ended single lass="descriptor"

Capacitor



Capacitor

- Bundle your app into apk or ipa
- Plugins: Camera, Notifications, Location etc...
- Cross-platform: iOS, Android, Desktop, Web
- Web standards-based APIs
- Inspiration: Cordova, React Native

```
. .
import { Plugins, CameraResultType } from '@capacitor/core';
const { Camera, LocalNotifications } = Plugins;
async takePicture() {
 const image = await Camera.getPhoto({
    quality: 90,
    resultType: CameraResultType.Uri
 });
  imageElement.src = image.webPath;
  LocalNotifications.schedule({
    notifications: [
        id: 1,
        title: "New Photo Captured",
        body: "Photo details",
        schedule: { at: new Date(Date.now() + 1000 * 5) }
 });
```

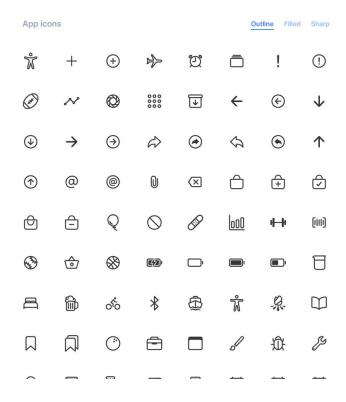
class="time talk-ended singl

Ionicons




Ionicons

- Premium designed icons
- Free to use
- Automatic styling for both Android and iOS



```
$ npm i -g @ionic/cli
$ ionic start yourApp --type=angular
```



Demo

Recap

- App development is hard
- Ionic platform is a solution
- CLI: Scaffold projects
- Framework: UI Components, Animations
- Capacitor: Native plugins and bundling
- **Ionicons**: Icons for giving your apps an edge devfest 2022

There is more. https://ionicframework.com/

My journey

- Created <u>ragakosh.com</u>
- Authored <u>Ionic 2 Blueprint</u>
- Moved to Vienna, Austria
- Ionic Developer Expert
- @imsinghk7
- imsingh

